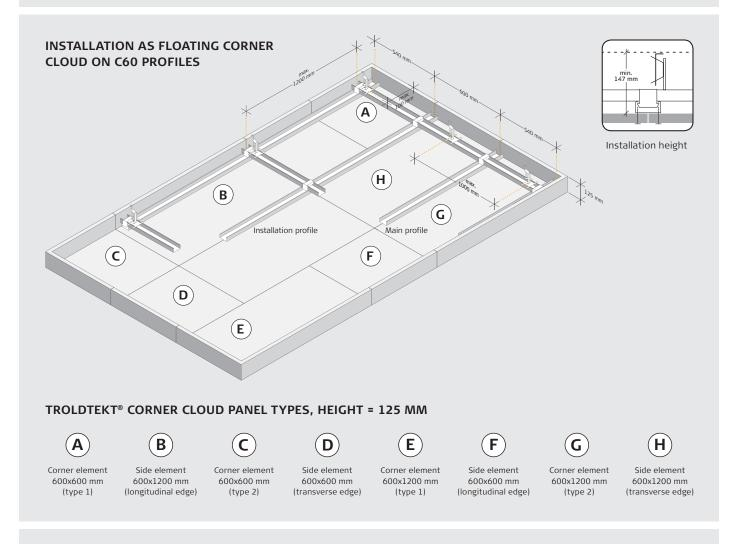
INSTALLATION INSTRUCTIONS



Troldtekt[®] acoustic panels corner cloud Installed as floating corner cloud on C60 profiles

These instructions apply to installation of floating corner cloud on C60 profiles. Download installation instructions for all Troldtekt[®] panel types from www.troldtekt.com.



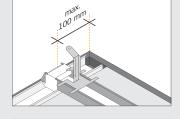
STRUCTURAL SOFFIT

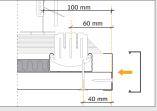
1: Start by calculating the precise cloud dimensions. Determine and mark the anchor points for the main profiels based on the cloud size minus 100 mm longitudinally and transversally. Install quickhangers in the four corner anchor points, and distribute the remaining quick-hangers with a max. spacing of 1000 mm. Assemble ring hook and quick-fit suspension bracket to the desired length and install them on the ceiling drive anchor before further installation Drill 6-mm holes in the concrete deck and install the ceiling drive anchor with ring hook and quick-fit suspension bracket by striking the ceiling drive anchor into the hole until it is lodged. Then bend the ring hook into

vertical position. Alternatively, screw the ring hooks into a steel or wooden base.

- 2: Hold a main profile (C60 profile) with the opening facing upwards and click the profile over the quick-fit suspension bracket at every hanger point. Assemble the C60 profiles longitudinally using C-connectors.
- **3:** Then click the installation profiles (C60 profiles) on the main profiles using the cross connectors.

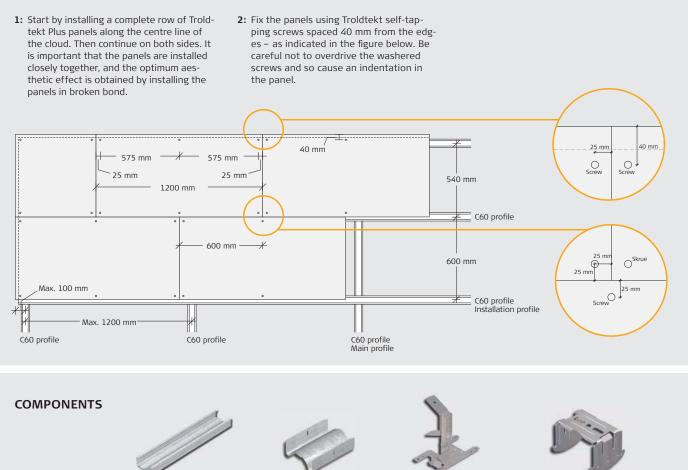
Note: If the lateral position of the profiles is not entirely precise, you can easily push the profile in the cross connector.





Troldtekt_®

INSTALLATION



	~	~	~	6
Product name	C60 profile 60×27 mm	C-connector	C-quick-fit suspension b	racket C-cross connector
Length (mm)	4000	80	100	
Quantity per pack	12 pcs.	100 pcs.	50 pcs.	100 pcs.
Approx. qty. per m ²	2.5 linear m	0.6 pcs.	1.1 pcs.	1.4 pcs.

		/	2	Francisco
Product name	U-profile 28×27 mm	Ring hook	Ceiling drive anchor	Troldtekt structure screw (PH2)
Length (mm)	3000	120, 250, 375, 500, 750, 1000	6.0×40	4.2×45
Quantity per pack	16 pcs.	100 pcs.	100 pcs.	100 pcs.
Approx. qty. per m²	According to measurement	1.1 pcs.	1.1 pcs.	Panel length: 600: 4 pcs. per panel 1200: 6 pcs. per panel 2400: 10 pcs. per panel

Please see installation instructions for c60 profile system for information on nonius brackets etc.

Troldtekt A/S Sletvej 2A DK-8310 Tranbjerg J Tel +45 8747 8100 Fax +45 8747 8111 info@troldtekt.com www.troldtekt.com