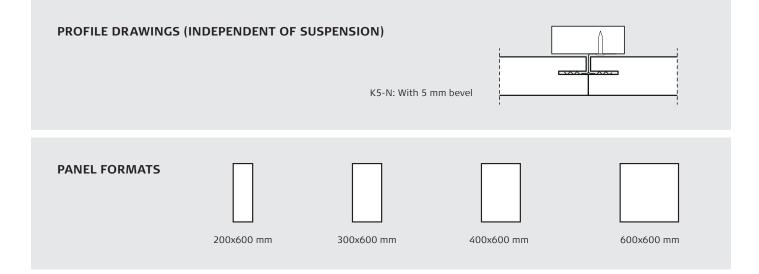
# INSTALLATION INSTRUCTIONS



## Troldtekt<sup>®</sup> mosaic, installed with concealed KN brackets

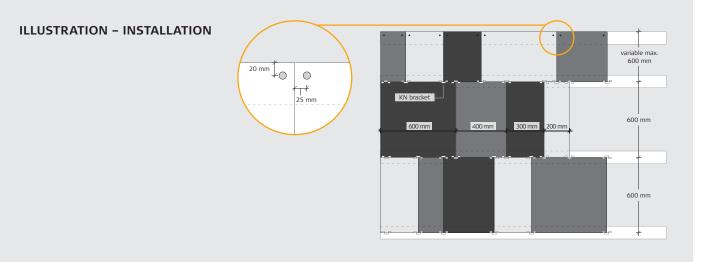
These instructions apply to installation of Troldtekt<sup>®</sup> mosaic with concealed KN brackets on wooden battens. If you install Troldtekt<sup>®</sup> on wooden battens, the battens should be minimum 22x95 mm. You can download installation instructions for the Troldtekt<sup>®</sup> C60 profile system from www.troldtekt.com.



#### INSTALLATION (PLEASE READ FULL INSTRUCTIONS BEFORE STARTING WORK)

1: Start by installing a complete row of Troldtekt panels along the centre line of the room. Then continue on both sides. It is important that the panels are installed closely together, and the optimum aesthetic result is obtained by installing the panels in broken bond. Screw the first line of KN brackets into the wooden battens/C60 profile in the centre line of the room using two screws per bracket. For wooden battens, use two screws (3.5×25 mm) per bracket. For C60 brackets, use two self-tapping screws (4×13 mm) per bracket (not included).

- 2: Install the first bracket against the wall and the next bracket in the panel joint. See the figure below. Then lead the groove of the panel over the bracket and install the next line of brackets continuously as you install the panels.
- 3: Fix the Troldtekt panels along the wall, lengthwise, using Troldtekt screws (3.9×55 mm) spaced 20 mm from the edges. The maximum distance between the screws should be 600 mm. See the figure below. Be careful not to overdrive the washered screws and so cause an indentation in the panel.

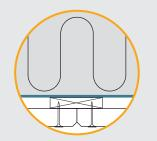




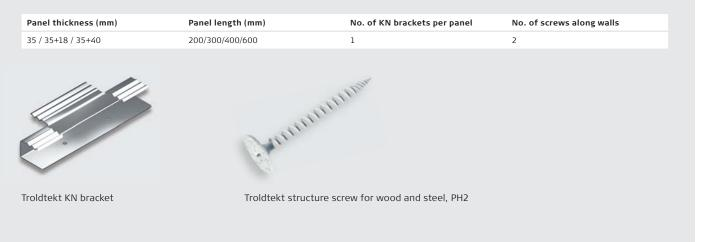
### **VAPOUR CHECK**

If you need to install a vapour check, we recommend using polyethylene. The vapour check must be placed over the wooden battens, i.e. between the battens and the main beam. Install the vapour check tightly against the insulation.

Please refer to the manufacturer's instructions.



#### **TROLDTEKT® KN BRACKETS AND SCREWS**



Troldtekt A/S Sletvej 2A DK - 8310 Tranbjerg J Tel +45 8747 8100 Fax +45 8747 8111 info@troldtekt.com www.troldtekt.com