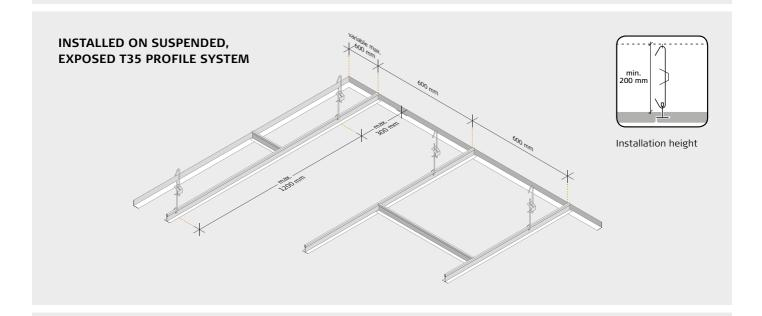
INSTALLATION INSTRUCTIONS



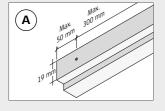
Suspended, exposed T35 profile system

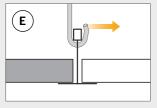
These instructions apply to installation of exposed T35 profile system. Download installation instructions for all Troldtekt® panel types from www.troldtekt.com.

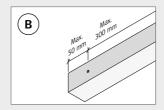


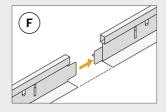
INSTALLATION

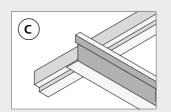
- 1: Fix the shadow-edge angle profiles (in the 19-mm tall side of the profile) or the perimeter angle profiles securely to the wall with a maximum spacing of 300 mm. Additionally, fasten 50 mm from profile ends at joints, abutments and endings. (See figs. A and B). Hang the main profiles in parallel at 600 mm, with hanger points at max. 1200 mm. There should be max. 300 mm from the transverse wall to the first hanger. The main profiles and cross tees must lap on the perimeter angle or shadow-edge angle profiles (see figs. C and D).
- 2: Fix the hangers securely to the structure above. In order to facilitate the placing of the Troldtekt panels, the hooks on the adjustable quick-hangers must face the same way (see fig. E), and the hanger should be min. 200 mm. There should also be at least 200 mm distance to underlying installations, cable ducts etc., where the Troldtekt panels must be removable. In case of increased loads from e.g. lighting armatures, the hanger spacing should be reduced. Fix heavy armatures etc. to the structure above. Cut the main profiles at the wall and ensure that the slots are placed correctly in relation to the cross profiles near the wall. Use a hacksaw or a profile cutter to cut the
- profiles. Connect the main profiles by pushing the ends together so that they lock. (See figs. F and G).
- **3:** Place the cross tees between the main profiles by inserting the tongues of the cross tees into the slots of the main profiles, spaced at 150 mm. (See fig. H). When you have installed the profiles, check that all hangers are secure. Adjust if necessary. Now lay the Troldtekt panels in the grid.

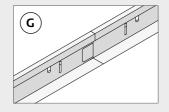


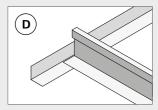


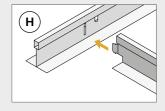














COMPONENTS







Product name	Perimeter angle profile, V-300
--------------	--------------------------------

- 30×30 mm

Cross tee, T-60 - 35×38 mm

Main profile, B-360 – 35×43 mm

Size/length (mm)


3000 40 pcs. 600 36 pcs. 3600 16 pcs.

Quantity per pack Approx. qty. per m²

According to measurement

600×1200 mm: 1.4 pcs. 600×600 mm: 2.8 pcs.

1.7 linear m





Product name Shadow-edge angle profile, SK-300

- 19/9/11/22 mm

Adjustable hanger

Size/length (mm)

Approx. qty. per m²

3000 30 pcs. 180-300 / 340-600 / 540-1000

Quantity per pack

According to measurement

100 pcs. 1.4 pcs.